

Ref. Spare part motorisation USED FOR ATyS REFERENCE 97095060 600A B6 97233060 / 97234060 97095080 800A 3, 4 P 97233080 / 97234080 B7 97095120 1200A 97233120 / 97234120



>socomec

(UL)

UL 1008: Optional Standby Power

Preliminary operations

Packaging and contents are in good condition.

Qty 1 x Emergency handle and fixing clip

by qualified and approved personnel.

performed by trained and authorised personnel.

🗥 Risk of electrocution, burns or injury to persons and /

This Quick Start is intended for personnel trained in the installation and commissioning of this product. For further

Quick Start instruction sheet

QUICK START

Transfer Switch

Qty 1 x ATyS

Warning

or damage to equipment.

STEP 1 STEP 2 Connecting the POWER section Cabinet / Back Plate Installation

0 C 60 60 . 0

Failure to observe good enginering practises as well as to follow these safety instructions may expose the user and others to serious injury or death.

on the product, directly through the mains or indirectly

🗥 Risk of damaging the device

through external circuits.

confirm the absence of voltage.

cabinet (risk of electrical arcing).

In case the product is dropped or damaged in any way it is recommended to replace the complete product.

Accessories

Bridging bars and connection kits.

Terminal screens.

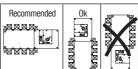
Terminal lugs.

Spares

Motorisation module

For further details for spares and accessories, please refer to the instruction manual in chapter -"Spare parts and accessories"

STEP 1A Installation Attention: Ensure that the product is installed on a flat rigid surface.




FRAME B6 600 A 3P Ref ATyS 97233060 Dim. code 0

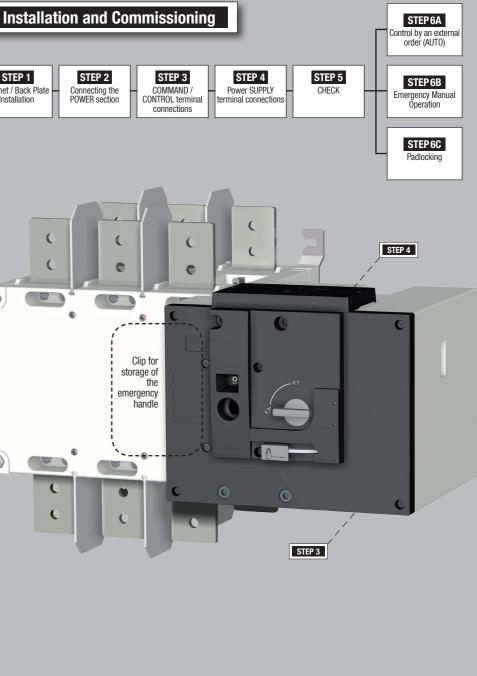


÷н П



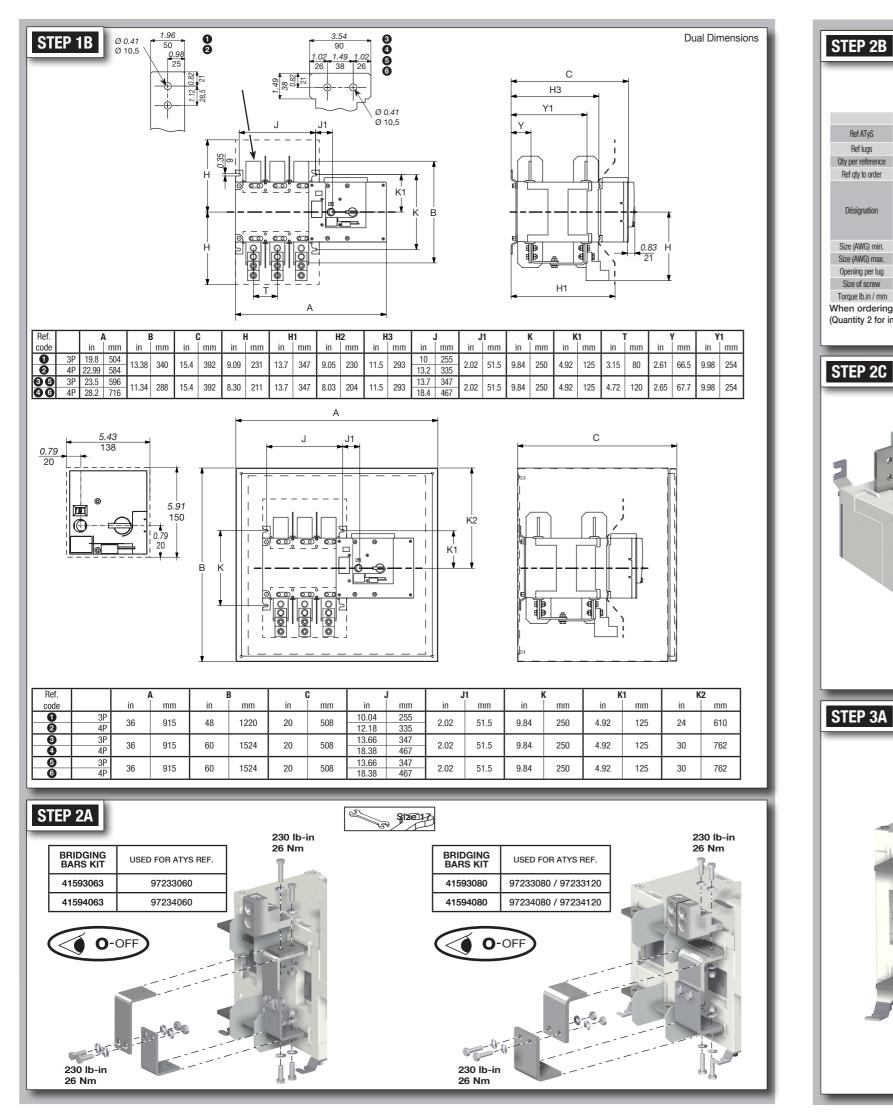


www.socomec.com/operating-instructions

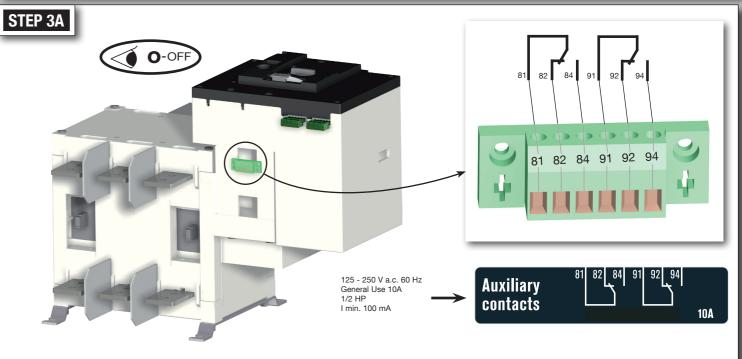


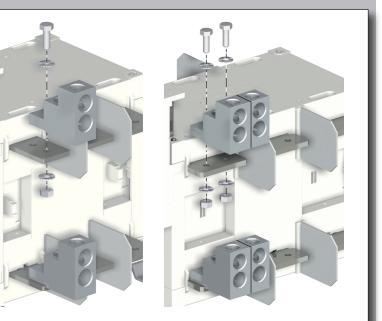


;	FRAME B7			
	800 A		1200 A	
4P	3P	4P	3P	4P
97234060	97233080	97234080	97233120	97234120
0	6	4	6	6



Power Terminal Connections (optional accessories) To be connected using terminal lugs, rigid or flexable busbars. FRAME B6 FRAME B7 600 A 800 A 1200 A 3P 4P 3P 4P 3P 4P Ref ATyS 97233060 97234060 97233080 97234080 97233120 97234120 39543060 39544060 39543080 39544080 39543120 39544120 Ref lugs 3 4 6 8 6 8 Qty per reference Ref qty to order x3 x3 x3 x3 x3 х3 Désignation PV2-600 Size (AWG) min. # 2 Size (AWG) max. 600 Kcmil 2 x 2 2 2 Opening per lug H M10x45- 6.8 Size of screw 310 / 35 Torque Ib.in / mm When ordering ensure to order QTY 3 for each lug reference (Quantity 2 for incoming power cables and quantity 1 for outgoing cables) STEP 2C Mounting of terminal covers (optional accessory)





Ref. TOP or BOTTOM	USED FOR	
16093063	97233060	
16094063	97234060	
16093080	97233080 / 97233120	
16094080	97234080 / 97234120	

