WEBVIEW

Software solution for the monitoring and analysis of your electrical installation





Understand your energy system to ensure optimum and economical operation

An efficient energy management system requires a perfect understanding of how the different elements within the electrical installation work together.

Whether this involves optimizing the lifetime of your equipment, avoiding power outages or tracking your energy consumption, WEBVIEW accompanies you throughout the lifecycle of your energy management system.



Optimizing the lifetime of your equipment

The analysis of power quality helps you to anticipate problems and defects that can cause premature aging of your equipment.

Avoiding power outages

Continuous monitoring of the different parameters of your installation enables you to avoid the risks associated with disruptive tripping of protective devices.

Tracking energy consumptions

The continuous analysis of your energy performance is an essential tool to manage your long-term competitiveness.

Socomec, your best asset

European manufacturing group

 Socomec, a family owned manufacturer for over 90 years is an industrial group with a workforce of 3,200 employees around the world.



Experts in energy efficiency

- Creator of the DIRIS meter.
- Global solution provider: from measuring devices to energy management software, with the support of our professional services.
- Products particularly suited to industry, buildings and infrastructures.

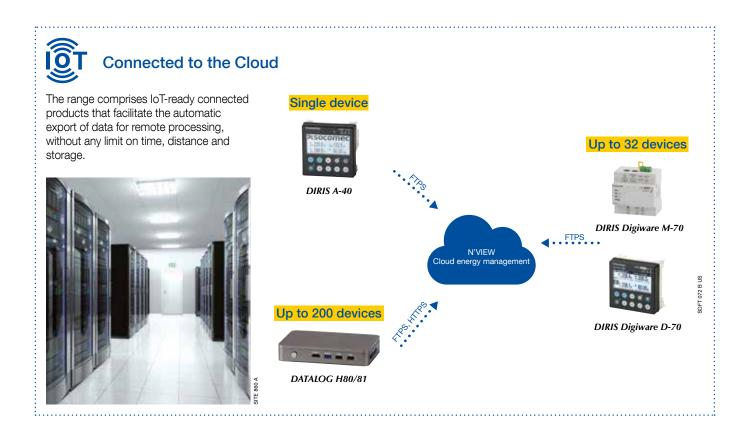


Socomec Green Building

An energy management offer integrated into communication gateways

WEBVIEW offers real-time monitoring of electrical installations and tracking of energy consumption levels, embedded in the DIRIS A-40 power monitoring device, in the DIRIS Digiware M-70 gateway, the DIRIS Digiware D-70 and DATALOG H80 datalogger. It is intended for use by Facilities Managers who wish to have a complete tool to quickly analyze malfunctions within their electrical installation and to guarantee energy-related performance.





The functions



The advantages of a range that can be customized and upgraded



History of measurements from several hundred metering points and over many years.



Easy to operate, with no specific training required.



Collects data from measurement equipment of multiple brands.



Display of data on an interactive user interface.



Multiple functions available for managing your power supply.



Simplicity of commissioning via an automatic device discovery and data profile management.

Alarming

- View active alarms and details.
- Alarms history.
- · E-mail alerts.

Selection guide

| Embedded webserver | WEBVIEW-S | WEBVIEW-M | WEBVIEW-L |
|---|---------------------|--------------------------|-----------------|
| | | | |
| Host of the application ⁽¹⁾ | DIRIS A-40 Ethernet | DIRIS Digiware M-70/D-70 | DATALOG H80/H81 |
| Collection of data | | | |
| Maximum number of connected measurement devices | 1 | 32 | 100/200 |
| Display of generic Modbus equipment | | | • |
| Export of data in CSV format | • | • | • |
| Supervision in real-time | | | |
| Visualization of U/V voltages and currents I | • | • | • |
| Visualization of power levels P, Q, S, Power factor | • | • | • |
| Quality monitoring THDi, THDu, THDv, K factor, Harmonic analysis up to 63rd. | • | • | • |
| Energy metering Ea+, Ea-, Er+, Er-, Es | • | • | • |
| Pulse counting | • | • | • |
| Input/output monitoring | • | • | • |
| Data analysis | | | |
| Insulation monitoring (Rf, Cf, OhmScanner technology) | | | |
| Measurement history | • | • | • |
| Comparison of measurements from multiple devices | | • | • |
| Analysis of load curves | • | • | • |
| Analysis of active and reactive energy | • | • | • |
| Breakdown of consumption by area, usage and load | | • | • |
| Management of alarms | | | |
| Product alarms | • | • | • |
| Alarms history | • | • | • |
| Notification | e-mail | e-mail | e-mail |
| Data organisation | | | |
| Customizable user interface | | Photoview | Photoview |
| Hierarchy management | | • | • |
| Compliance with standards | | | |
| Norme Energy Server - IEC 62974-1 | | • | • |

⁽¹⁾ For more information, please refer to the catalogue pages of related devices.

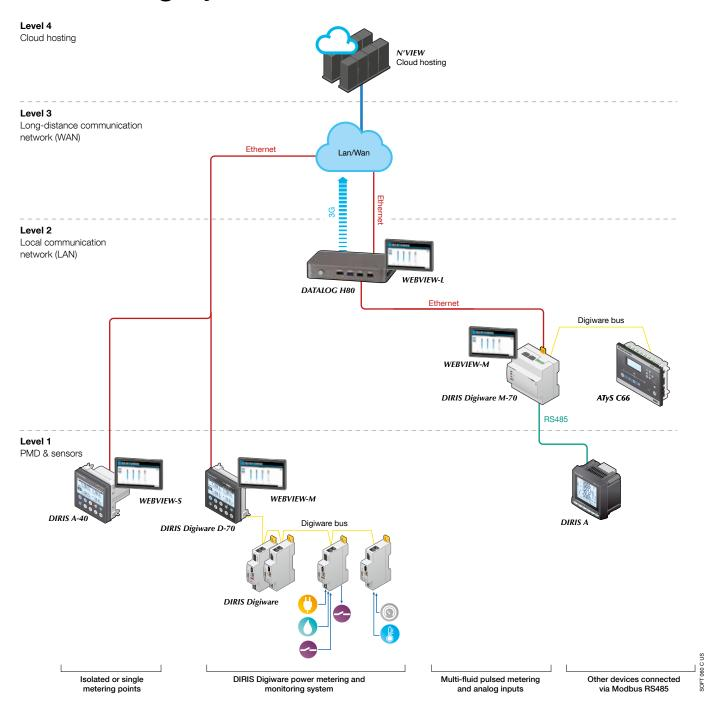
Expert Services

Require integration onto your network?

No problem for our Expert Services team. They work out all the details of the measurement schedule, the complete integration of all devices in your energy management system, the configuration of your software application, the training of your teams and details of operational support. For further information, please contact your nearest Socomec office.



The architecture of your energy monitoring system



Socomec: our innovations supporting your energy performance

1 independent manufacturer

3,600 employees worldwide


10 % of sales revenue

400 experts dedicated to service provision

Your power management expert



SWITCHING





CONVERSION





The specialist for critical applications

- Control, command of LV facilities
- Safety of persons and assets
- Measurement of electrical parameters
- Energy management

MONITORING

- Energy quality
- Energy availability
- Energy storage
- Prevention and repairs
- Measurement and analysis
- Optimization
- Consultancy, commissioning and training

A worldwide presence

12 production sites

- France (x3)
- Italy (x2)
- Tunisia
- India
- China (x2)
- USA (x3)

28 subsidiaries and commercial locations

- Algeria Australia Belgium China Canada
- Dubai (United Arab Emirates) France Germany
- India Indonesia Italy Ivory Coast Netherlands
- Poland Portugal Romania Serbia Singapore
- Slovenia South Africa Spain Switzerland
- Thailand Tunisia Turkey UK USA

80 countries where our brand is distributed

SOCOMEC, Inc.

9 Galen Street, Suite 120 Watertown, MA 02472 Tel. 617 245 0447 Fax 617 245 0437 info.us@socomec.com YOUR DISTRIBUTOR / PARTNER

www.socomec.us













DOC 303043usa - 05/20 - Photo: Martin Bernhart - Created by: Socomec